Model: GTS250

3-Phase ATS Panel



Standard Features

- 1 x 4-pole load transfer switch
- 1 x 3-phase and neutral mains detector with hysteresis
- 2 x lamp indicators

Parameters

ATS switch model	SKT1-250A/4P	
Rated cui	250A	
Conventional the	250A	
Rated insulation voltag	1000V	
Rated impulse withsto	12KV	
Rated operating voltage	AC440V	
Use cat	AC-33A	
Rated limiting sho	40KA	
Rated limiting short- circuits current (Iq)	Fuses for protection	100KA
	Breaker for protection	65KA
Transferring time	1.2S	
Control inpu	AC220V	
Rated control voltage	Start	40W
	Normal	18W

■ Images (for reference)



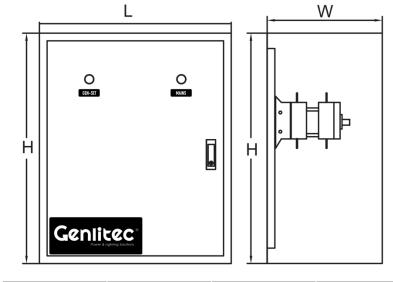
■ Benefits

- Enhanced safety
 - Double-throw contacts with inherent mechanical interlocking to prevent connection of generator and utility sources.
- High reliability, over 8000 times use.
 Electrically operated, mechanically held by a simple, over-center mechanism. The main components are worldwide famous brands.
- High electromagnetic compatibility, strong antiinterference ability.
- Automatization
 No external connection of control components needed.
- Small sized and light.

Options

- O Smartgen HAT560N ATS controller
- O ABB ATS switch
- O Schneider ATS switch
- O SOCOMEC ATS switch

■ Dimension



Model	Length	Width	Height
GTS250	500mm	300mm	600mm

■ Standards

- IEC60947-1/GB/T 14048-2000 Low voltage switchgear and control gear General rules.
- IEC60947-3/GB/T 14048.3 Low voltage switchgear and control gear switches, disconnectors.
- IEC60947-6-1/GB 14048.11 Automatic transfer switchgear equipment.

HAT560N

SmartGen ATS controller

(for options)



Description


Smartgen HAT560N series dual power ATS controller is an intelligent dual power supply module integrated with configurable function, automatic measurement, LCD display, and digital communication. It combines digitalization, intelligence, and networking together, which realizes automation for measuring and control process, reducing artificial operation mistakes. It is the ideal product for dual power transfer.

■ Features

- System type can be set to: Mains (1#) & Generator (2#),
 Generator (1#) & Mains (2#), Mains (1#) & Mains (2#),
 Generator (1#) & Generator (2#)
- 132x64 LCD with backlight, optional Chinese and English display, push-button operation
- Measure and display 2-channel 3 phase voltage and frequency.
- Over/under voltage, loss of phase, reverse phase sequence, over/under frequency protection function.
- Auto/Manual mode transfer function: in manual mode, it can force the switch to close or open.
- All parameters are configurable. Two level password ensures authorized staff operation only.
- On-load or Off-load commissioning operation on the genset can be set on site.
- ATS Controller has function of automatic Re-closing.
- Breaker close output can be set to pulse or steady output.
- Applicable for ATS of one neutral position, two neutral position and non-position.
- Design of 2 isolated neutral line.
- Real-time clock (RTC).
- Event log function allows to record 50 items circularly.
- Scheduled start & stop generator function: running once monthly/weekly, and on-load/off-load running are configured.
- It can control two generators to work cyclically, and genset running time and crank rest time can also be set.
- Optional AC system or DC system.
- LINK communication port: has "remote control, remote measuring, remote communication" function with Modbus communication protocol; genset start, genset stop, ATS close/open can be controlled remotely.
- Current controller status can be checked (digital input port, digital output port, over voltage, under voltage, over frequency, under frequency etc. circuit abnormal statuses).
- Suitable for various wiring connection type (3 phase 4-wire, 3-phase 3-wires, single-phase 2-wire, and 2-phase 3-wire).
- Modular design, self-extinguishing ABS plastic shell, pluggable terminal, built-in mounting, compact structure with easy installation.

Images (for reference)





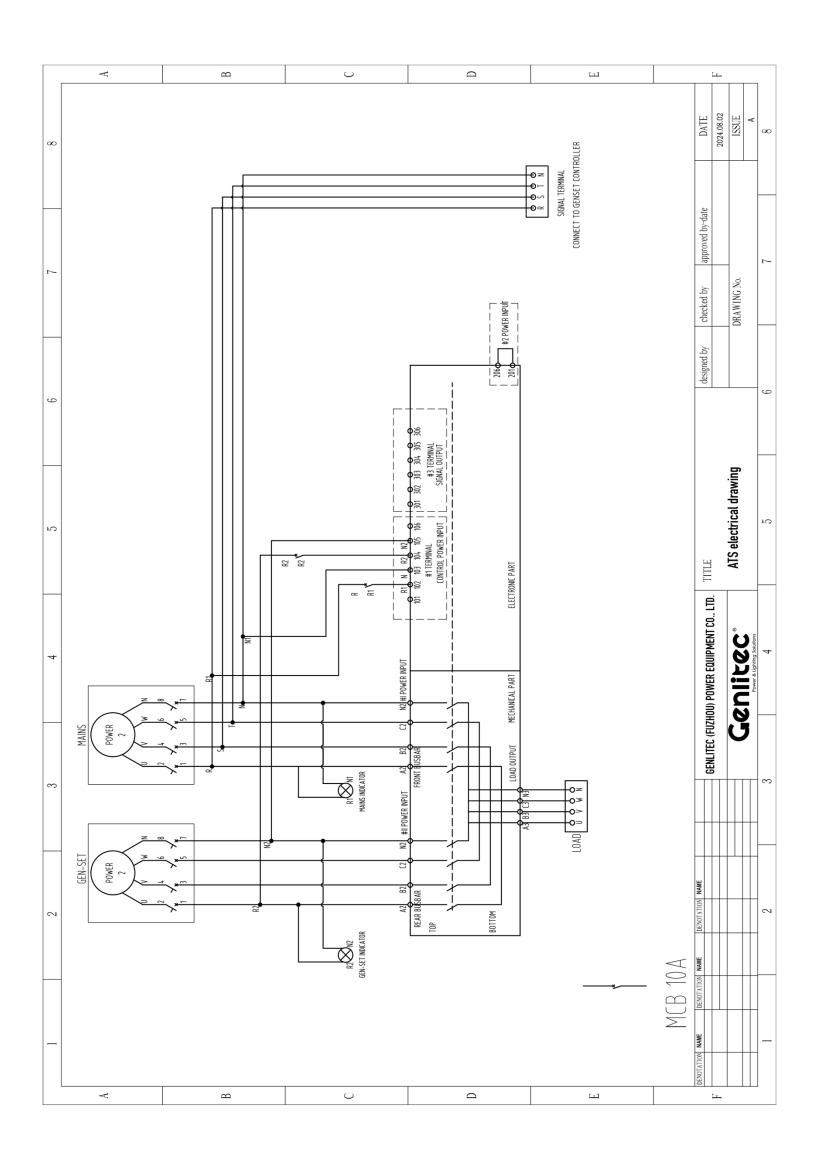
Specifications

-			
Operating Voltage		 DC8.0V~35.0V continuous AC (170V~277V) 	
Power consumption		<3W (Standby mode: <2W)	
	3P4W (ph-N)	AC30V~AC360V	
AC	3P3W (ph-ph)	AC60V~AC620V	
voltage · .	1P2W (ph-N)	AC30V~AC360V	
input	2P3W (ph-N)	AC30V~AC360V	
Rated Frequency		50/60Hz	
Close Relay Output		16A AC250V Volts free output	
Auxiliary Relay Output 1		7A AC250V Volts free output	
Auxiliary Relay Output 2		7A AC250V Volts free output	
Auxiliary Relay Output 3		16A AC250V Volts free output	
Auxiliary Relay Output 4		16A AC250V Volts free output	
Digit	al Input	GND connected is active	
Communication		LINK interface, MODBUS Protocol	
Case Dimensions		139mmx120mmx50mm	
Pane	l Cutout	130mmx111mm	
Working Temperature		(-25~+70) °C	
Working Humidity		(20~93) %RH	
Protection Leve		IP55 Gasket	

Electrical Drawing

GTS250 - Standard





Electrical Drawing





